



SCHOOL DEVICE PROGRAM BYOD PORTAL

The School Device Program BYOD (Bring Your Own Device) Portal is now available for purchasing devices for your child for the 2025 school year and beyond.

Order must be placed by **Saturday 30 November 2024**, to secure your child's device for the start of **Term 1**, **2025**.

Important: If you are school card family or planning to apply for one, do NOT order from the BYOD Portal. The school will provide the device to school card families.

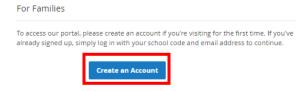
GETTING STARTED – Setting up your parent account

- 1. Visit https://www.riverbankscollege.sa.edu.au/
- 2. Click on the 'School Device Portal' button at the top of the home page.

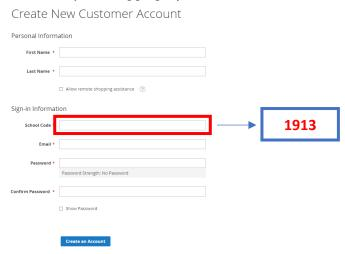
QUICK LINKS



3. Click on the 'Create an Account' button.



 Enter your email address and our school's access code: 1913 (you'll need to use this code during account setup and logging in).

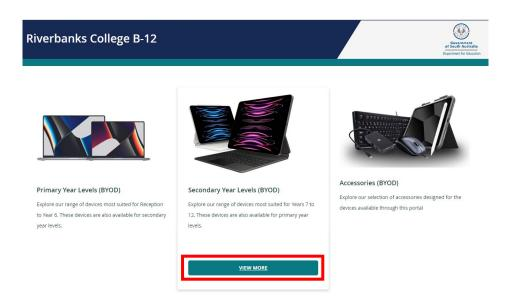






To Order - Ordering your child's laptop

- 1. Select Your Child's Year Level:
 - Click the "View More" button corresponding to your child's year level.



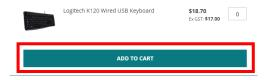
2. Select the Recommended Device:

The recommended devices for Secondary are:

- **HP ProBook 445 G11**: (AMD Ryzen 5 16GB 256GB Win 11P) Touchscreen Best for Years 7-12 (BYOD)
- HP ProBook 445 G11 (AMD Ryzen 5 16GB 256GB Win 11P) Non-Touch Best for Years 7-12 (BYOD)

Important: Do NOT select an Apple iPad or Chromebook for Secondary Year levels, as these devices are not compatible with most curriculum applications used at our school.

- 3. Review and Add to Cart:
 - Scroll down the page and click "ADD TO CART" button at the bottom of the page.
 - Note: You can also purchase insurance, or any laptop accessories (like laptop bag, sleeve, etc) by modifying the count number in the box to 1 rather than 0.

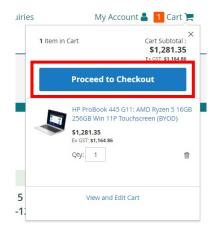






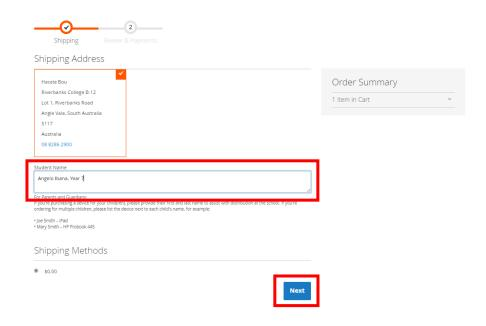
4. Proceed to Checkout:

• Once the device is added to your cart, click the cart icon and then the "Proceed to Checkout" button.



5. Confirm Details:

- Confirm the item in your cart.
- Add your child's full name and year level.
- Click the "Next" button.



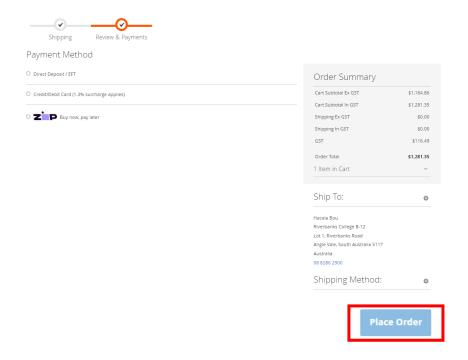
6. Complete Payment:

- · Select your preferred payment method.
 - Direct Deposit/ EFT
 - Credit/Debit Card
 - Zip Pay
- Fill out the necessary information.





• Click the "Place Order" button at the bottom of the page.



And you're done! The device will be delivered to the school, and it will be distributed to their class by **first** week of Term 1 in 2025.

Need help?

For questions about using the portal, placing an order, or making payments, please use the enquiries section in the portal or contact Riverbanks College at 08 8286 2900 select option 4 to speak to ICT.

Delivery information

If you order before 30 November 2024, your child's device will be available for the start of Term 1, 2025.

All devices and accessories purchased through the portal are delivered to Riverbanks College B-12. Please include your child's full name and year level when placing your order so that they can receive their device as quickly as possible.